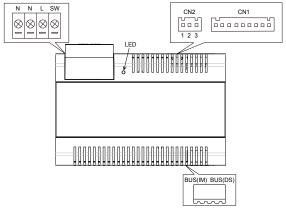
1. Introduction:

The PC6 is a power comb unit, which is designed for DT 2 wire system to supply power for outdoor station, indoor monitor and other accessories. It can work both as a normal power comb and auxiliary power comb. The features are as follows:

- Universal AC input/full range
- Multi protection: short circuit, overload, over voltage
- Integrated with DT-DPS(power separator), Additional DT-DPS is not needed.
- Support up to 4~8 monitors(depend on models)
- DIN rail mounting

2. Terminal Description:



N: AC input.

L: AC input.

SW: switch terminal. It can extend to connect light or

LED: power indicator, always on when plug in power.

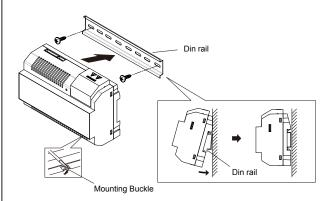
CN2: normal power comb or auxiliary power comb selection terminal. Please refer to part 4.

CN1: bus control terminal.

BUS(IM): indoor monitor connection terminal. **BUS(DS):** door station connection terminal.

3. Mounting:

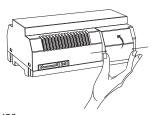
Step1: Mount the din rail to the wall with screws; Step2: Pull down the mounting buckle, then hang the unit on din rail.

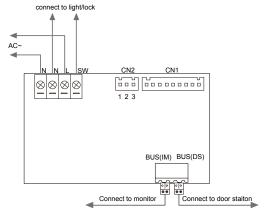


4. Wiring:

Open the AC cover:

- 1. push the cover bottom towards the center with your hand;
- 2. turn over and pull it out. After connect the AC cable, it is suggested to close the cover.





Note:

- 1. the AC cable is not included in the package, it must comply with requirements of different country.
- 2. If N,SW terminal is connected light or lock, CN1 terminal must connect SC6 controller to support this function.
- 3. pin1&2 should be short-circuited with a C3-3P line(included in the package) if the unit work as a normal power comb. But if it work as a auxiliary power comb, pin 1&2 should be taken off.

5. Specification:

Input Voltage: 100~240Vac
Input Frequency: 50~60Hz
Rated Output Voltage: DC 28V±2V
Rated Output Current: 1.5A
Working Temperature: -10°C~50°C
SW Port Input Voltage: Max.230Vac, 2A
Dimension: 140*90*60mm

6. Warning:

- The unit can only be used in DT 2 wire products supplied by our company.
- Don't connect the unit with any non-specified power source. Fire or electric shock could result.
- Don't dismantle or alter the unit. Fire or electric shock could result.
- The unit must be installed and wired by a qualified technician.
- Keep the unit away from water or any other liquid. Fire or electric shock could result.